

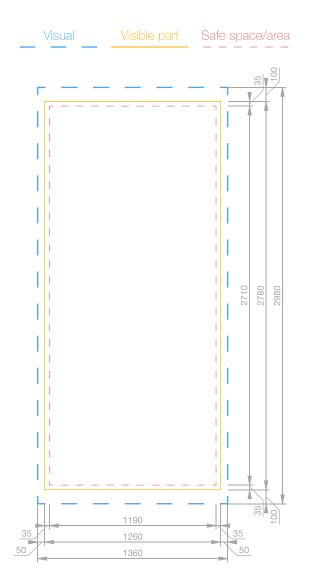
Technical requirements

JCDecaux Lietuva
Version 2.7

CONTENT

١.	Street furnitue	
	1.1. <u>Column</u>	4
	1.2. <u>Column with WC</u>	<u>5</u>
	1.3. Identification code (ID)	<u>6</u>
	1.4. <u>Citylight/Bus Shelter</u>	7_
	1.5. Identification code (ID)	<u>8</u>
	1.6. <u>Technical requirements</u>	9
2.	Large Format	
	2.1. <u>Wall</u>	11
	2.2. Billboard	12
	2.3. Technical Requirements	13
3.	Wrap requirements of bus shelters	
	3.1. Foster	15
	3.2. Foster NM	<u>16</u>
	3.3. Mini Foster NM	17
	3.4. Mini Foster	18

3.5. Foster with WC	<u>19</u>
3.6. <u>Double Foster</u>	20
3.7. Loro steel	21
3.8. <u>Loro aluminum</u>	22
3.9. <u>Gento</u>	23
3.10. <u>Hydra</u>	24
3.11. Teimbrant	<u>25</u>
3.12. <u>Traffic</u>	<u>26</u>
3.13. Technical requirements	27








Resolution 100dpi Colour model
CMYK

Format
TIFF ir PDF/X-1a
≤500 MB

Dimensions 1360 x 2980 mm Black colour coposition till C70 M60 Y60 K100







Resolution 100dpi Colour model CMYK Format
TIFF ir PDF/X-1a
≤500 MB

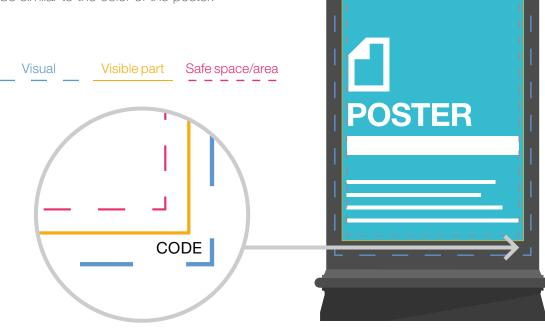
Dimensions 1185 x 3260 mm Black colour coposition till C70 M60 Y60 K100

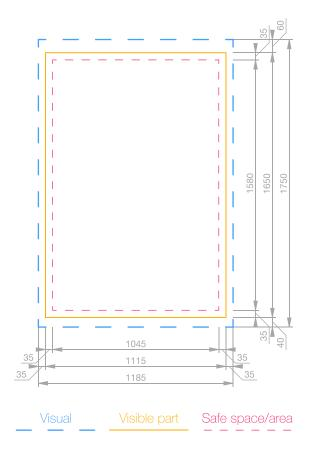
LOGO

Identification code (ID) indication in the margin area

When preparing the print design, it is required to indicate the ID code of the advertising campaign on the non-visible part of the layout. ID code is provided upon confirmation of the campaign.

ID code should be positioned in the lower part of the poster on the right side, 0,5 cm from the bottom. Font size 0,5 cm height. This way it will be in the safe nonvisible area of the poster. The color of the ID code should be similar to the color of the poster.







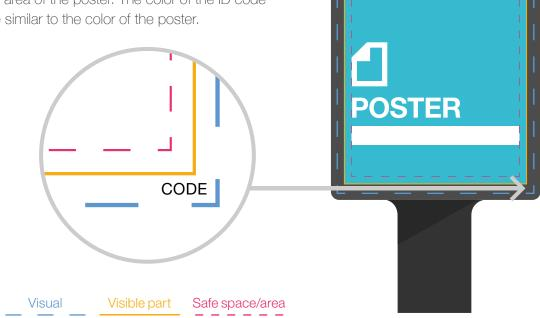


LOGC

Identification code (ID) indication in the margin area

When preparing the print design, it is required to indicate the ID code of the advertising campaign on the non-visible part of the layout. ID code is provided upon confirmation of the campaign.

ID code should be positioned in the lower part of the poster on the right side, 0,5 cm from the bottom. Font size 0,5 cm height. This way it will be in the safe nonvisible area of the poster. The color of the ID code should be similar to the color of the poster.



Colour model

Files should be prepared with colour model.

According to the best practise of digital printing in EU, we recommend to use this colour model – ISOcoated v2 eci.icc.

PDF/X-1a files requirements

- · Each file should have only 1 page;
- · All fonts should be "curved";
- All elements in the file should have the same colour model;
- Print area should be marked with continious frame ("crop marks" – not usable);
- · Black colour coposition till C70 M60 Y60 K100
- Files cannot have layers. "Overprint" objects or lines are not accepted. All "Overprint" objects or lines will not be printed.

Margins (Column)

Whole poster must be covered with print without leaving any white margins/frames and cuts/crop marks. Important content such as slogans, logos and etc. must be pulled back 100 mm from top and bottom as well as 50 mm from left and right edges. All texts and fonts must be converted to curves/curved.

Margins (Citylight/Bus Shelter)

Whole poster must be covered with print without leaving any white margins/frames and cuts/crop marks. Important content such as slogans, logos and etc. must be pulled back **60 mm** from top, **40 mm** from bottom and **35 mm** from left and right edges. Visible part of the poster can vary depending on street furniture type with a total tolerance up to 55 mm for both dimensions (width and/or height). All texts and fonts must be converted to curves/curved.

Paper

170 g/m² density, white, matte, waterproof paper, intended to be used in illuminated advertising, for outdoor conditions.

Paper must have FSC® (Forest Stewardship Council) or/ and PEFC (Programme For Endorsement of Forest Certification) certification and labeling.

Quality

Print production should meet the following requirements:

- precise print material dimensions (WxH) and maintained ideal/accurate rectangular shape;
- printing material must not have any physical damage marks and any flexion/bending marks;
- material suitability: optimum permeability to light, smooth paper structure and density, must be suitable to display outdoors;
- rich and natural colours without visible printing grain, stains or unwanted ink traces;
- smooth, solid material coverage with ink without using draft printing mode and not leaving any noticeable print traces on a material;
- usage of UV rays resistant ink is required at all times.

Quantity

- Bigger quantity of posters than the number of advertising panels must be printed ensuring:
 - +10% more posters for static panels adding not less than 2 extra posters for each visual for each city;
 - +20% more posters for dynamic panels adding not less than 3 extra posters for each visual for each city;

>

- Paper posters in both static and scrolling panels can be used for campaigns not longer than 2 weeks. For longer campaigns according number of new posters must be printed;
- When rotating the panels during the campaign, please note that according number of new posters must be provided in advance as JCDecaux does not re-post any material.

Packaging

Posters packaging should meet the following conditions:

- Posters must be wrapped around with stretch film/ band;
- · No more than 30 posters in each roll (package);
- Small quantities (up to 10 posters) must be packed on a cardboard tubes to ensure protection from appeardeformations;
- · Posters for each city must be packed separately;
- All packaging must contain accompanying document
- Each package must contain label with followinginformation:
- · client's company name;
- · advertising campaign ID number;
- · name of the responsible person;
- precise poster's format in mm;
- · posters quantity in package;
- · city the package is addressed to;
- small format (A5-A4) graphic content/ print preview;
- · material (paper, PVC, etc.);
- printing house name;
- responsible person's from printing house mobile phone no.

Material submission

Please share the link to print files and print preview image (*.jpg) with JCDecaux not later than:

Columns (COL) format – up until **Tuesday 12:00 p.m.**

Citylights (CL), Bus shelters (BS) format – up until **Wednesday 12:00 p.m.**

We recommend using the following transfer link: https://jcdecauxlietuva.wetransfer.com/

Language

All the information provided on advertising material should comply with Lithuanian laws and regulations. All texts must be presented in Lithuanian language.

Print delivery

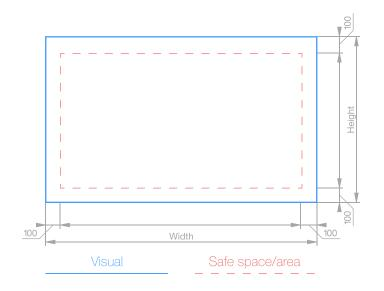
Printed posters must be delivered to JCDecaux Lithuania warehouse:

- · Columns (COL) format up until **Friday 12:00 p.m.**
- Citylights (CL), Bus shelters (BS) format –
 up until Monday 12:00 p.m. (posters meant for
 Vilnius), Friday 12:00 p.m. (posters meant for
 other cities);

JCDecaux Lithuania warehouse address: Jocioniu st. 14, 02300 Vilnius

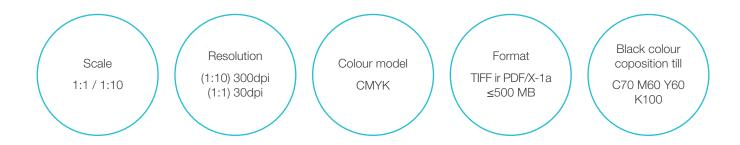
Warehouse working hours: I - V: 8:00 a.m. – 5:00 p.m.

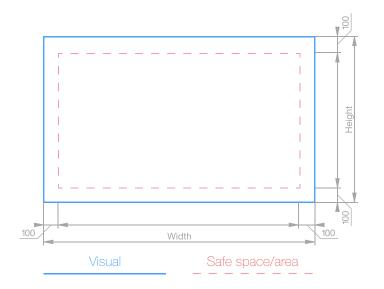
Mobile: (+370 680) 36 551





Advertising wall format (WxH, m)	Dimensions (WxH, mm)	Material and density	Width of the tent edge	Number of folding (glueing/soldering)
6x3	5950x2950	PVC Frontlit ≥430 g/m²		folded once
5x9 (VIL0006BW)	4900x8900			loided office
7,8x10,5 (VIL0003BW, VIL0015BW)	7700x10400			
9x5 (VIL0023BW)	8950x5000	PVC Frontlit ≥550 g/m² Mesh ≥270 g/m²	50 mm	
10x12 (VIL0004BW)	10000x12000			folded twice
12x8 (VIL0005BW)	12000x8000			
14,6x9,7 (KAU0003BW)	14500x9600			







Advertising wall format (WxH, m)	Dimensions (WxH, mm)	Material and density	Width of the tent edge	Number of folding (glueing/soldering)			
4x3	4000x3000	PVC Frontlit ≥430 g/m²	*				
6x3	5950x2950			Folded once			
7,9x3,4	7850x3350						
4x6	4000x6000						
6,9x4	6900x4000		50 mm	1 			
8x4	8000x4000	PVC Frontlit ≥550 g/m²		Falded tries			
10x4	9950x4000			Folded twice			
12x4	11950x4000						
15x5	14950x4950						
Resolution Output Hill Format Black colour							

Scale
1:1 / 1:10

Resolution
(1:10) 300dpi
(1:1) 30dpi

CMYK

Format
TIFF ir PDF/X-1a
≤500 MB

Tiff ir PDF/X-1a
≤500 MB

Resolution

If layout scaling is 1:1 – resolution not less than 72dpi (KS-3 - not less than 100 dpi).

If layout scaling is 1:10 – resolution not less than 300 dpi.

Colours model

Files should be prepared with colours model. According to the best practise of digital printing in EU, we recommend to use this colour model – ISOcoated_v2_eci.icc.

PDF/X-1a files requirements

- · Every file should have only 1 page;
- · All fonts should be "curved";
- All elements in the file should have the same colour model;
- Print area should be marked with continious frame ("crop marks" – not usable);
- · Black colour coposition till C70 M60 Y60 K100
- Files cannot have layers. "Overprint" objects or lines are not accepted. All "Overprint" objects or lines will not be printed.

Margins

Whole poster must be covered with print without leaving any white margins/frames and cuts/crop marks. Do not put an important content (slogans, logos, photos, etc.) **100 mm** from all of the four tent edges (top, bottom, left and right), except advertising wall KS-3: **200 mm** from all of the four tent edges. All texts/fonts must be converted to curves/curved.

Tent material

PVC Frontlit banner (suitable for use in outdoor throughout all four seasons) or cast PVC net (Mesh banner: material must meet M1/B1 certificates of non-combustibility) depending on chosen billboard / advertising wall and the season. Material density (g/m²) numbers are specified in tables on pages 7 and 8.

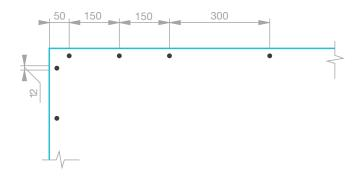
It is not recomended to use laminated PVC Frontlit material for printing, especially **during the cold season** (November to March) for the following reasons:

- potential material breakage during the bending joints;
- possible permanent bending marks on tent material after hanging;
- · possible visible folds on the tent after hanging.

Selection of suitable material for advertisement printing is the customer/printing house responsibility.

Tent riveting

Tent is riveted by 12 mm dimension rivets. First rivet must be located 50 mm from the banner corner, the following two rivets are 150 mm located from the first one. All the remaining rivets are 300 mm.



Quality

Print production should meet the following requirements:

- precise print material dimensions (WxH) and maintained ideal/accurate rectangular shape;
- printing material must not have any physical damage marks (ruptures, fractures and other defects);
- · Printing requirements JCDecaux Lithuania
- the material must be suitable for the particular season and function: warm season – ≥300 g/m2, cold season – ≥430 g/m2, suitable for outdoor conditions:
- rich and natural colours without visible printing grain, stains or unwanted ink traces;
- smooth, solid material coverage with ink without using draft printing mode and not leaving any noticeable print traces on a material;
- · no material breakage during the bending joints;
- usage of UV rays resistant ink is required at all times;
- banner (consisting two or more parts/pieces) must be hard soldered together in one piece without wrinkles and image shift;
- · ensure adequate hard solder joint strength;
- · precise banner dimensions and shape retention;
- smooth solder joint ink coverage;
- · packed prints not adhere to each other.

Packaging

Posters packaging should meet following conditions:

- · Posters must be wrapped around with stretch film;
- · Mesh tent parts (only for KS-3 AW) must be

packed by folding down pleats (from right to left);

- · Posters for each city must be packed separately;
- All packaging must contain accompanying document (bill of lading);
- Each package must contain label with following information:
 - tnumeracy of tent only applied to KS-3 XXL advertising wall;
 - client's company name;
 - advertising campaign ID number;
 - name of the responsible person;
 - precise poster's format in mm.

Submission

Please share the link to print files and print preview image (*.jpg) with JCDecaux not later than **Wednesday 12:00 p.m.**

We recommend using the following transfer link: https://jcdecauxlietuva.wetransfer.com/

Language

All the information provided on advertising material should comply with Lithuanian laws and regulations. All texts must be presented in Lithuanian language.

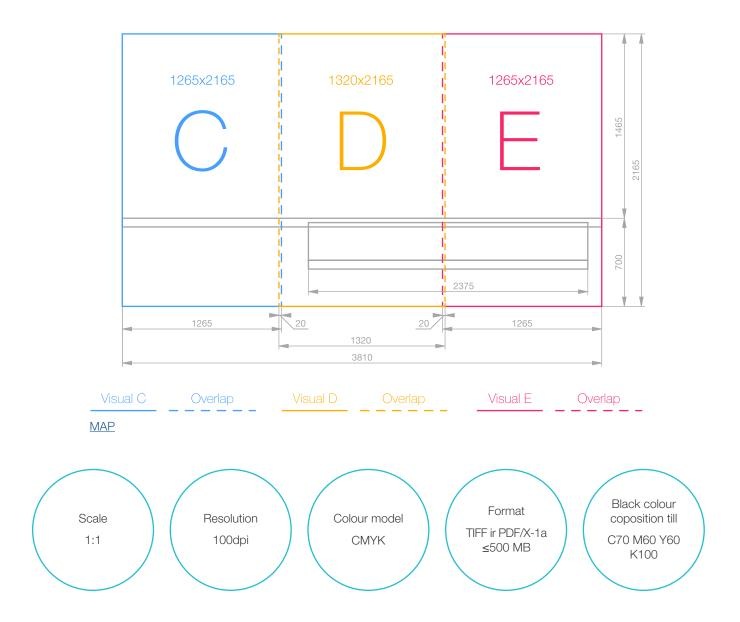
Printed posters delivery

Printed posters must be delivered to JCDecaux Lithuania warehouse by **Monday 12:00 p.m.**

JCDecaux Lithuania warehouse address: Jocioniu st. 14, 02300 Vilnius

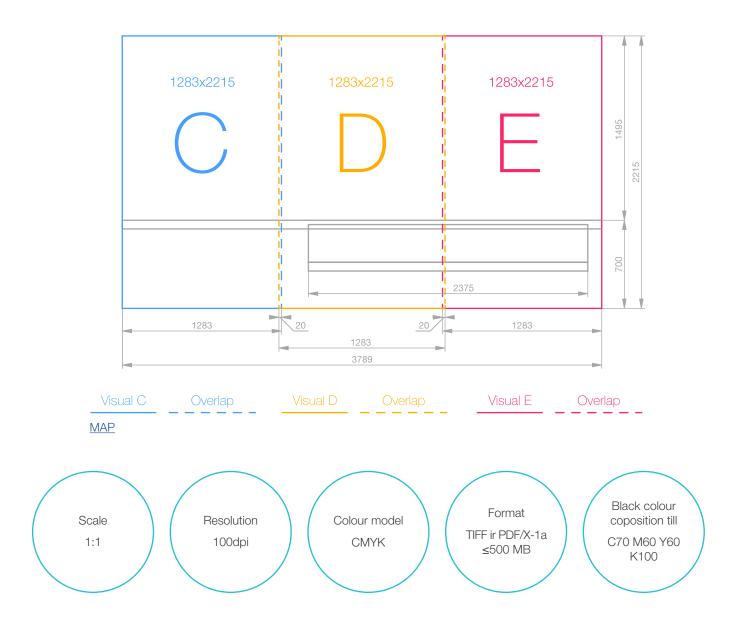
Warehouse working hours: I - V: 8:00 a.m. – 5:00 p.m.

Mobile: (+370 680) 36 551



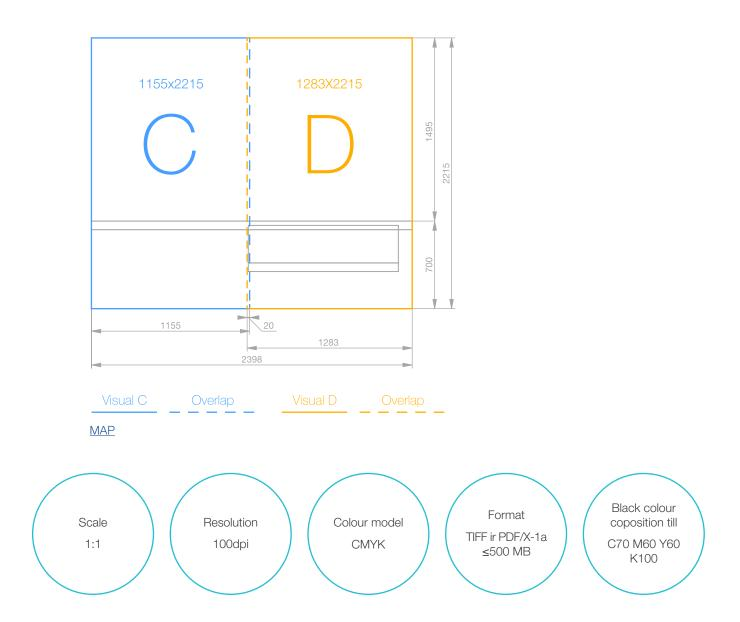
Print file should be designed as integral visual 3810x2165 mm, which is cut into three pieces: Visual C – 1265x2165 mm, Visual D – 1320x2165 mm, Visual E – 1265x2165 mm. Between the visuals C – D, D – E, there should be a 20 mm overlap.

Margins



Print file should be designed as integral visual 3789x2195 mm, which is cut into three pieces: Visual C – 1283x2215 mm, Visual D – 1283x2215 mm, Visual E – 1283x2215 mm. Between the visuals C – D, D – E, there should be a 20 mm overlap.

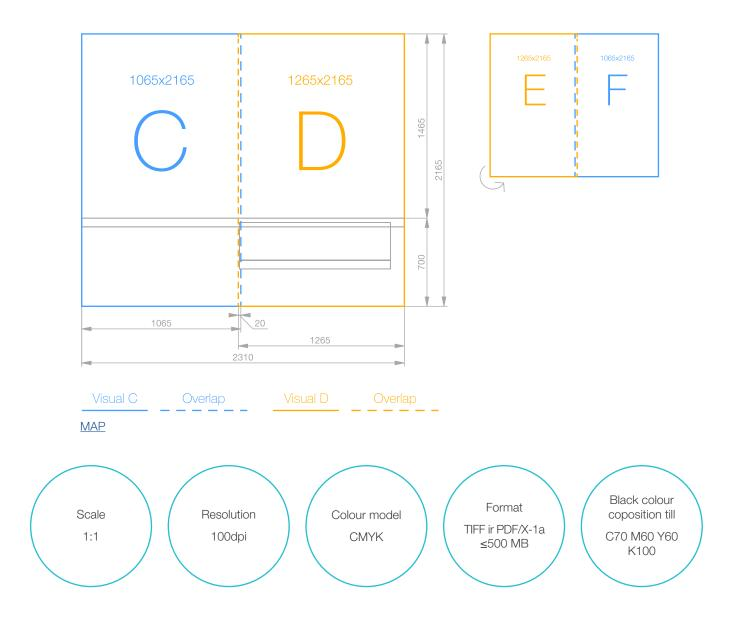
Margins



Print file should be designed as integral visual 2398x2195 mm, which is cut into two pieces: Visual C – 1155x2215 mm, Visual D – 1283x2215 mm.

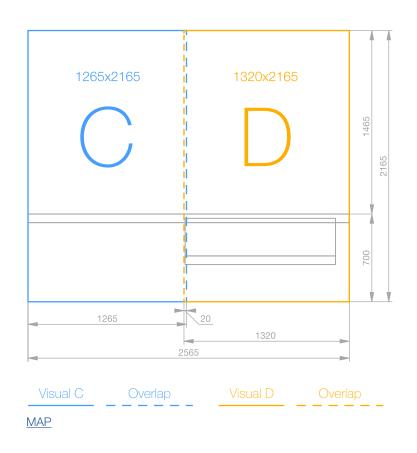
Between the visuals C – D, there should be a 20 mm overlap.

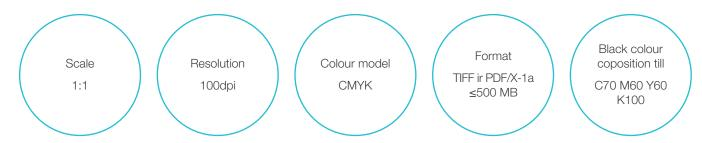
Margins



Print file should be designed as integral visual 2310x2165 mm, which is cut into two pieces: Visual C - 1065x2165 mm, Visual D - 1265x2165 mm. Between visuals C - D, there should be a 20 mm overlap.

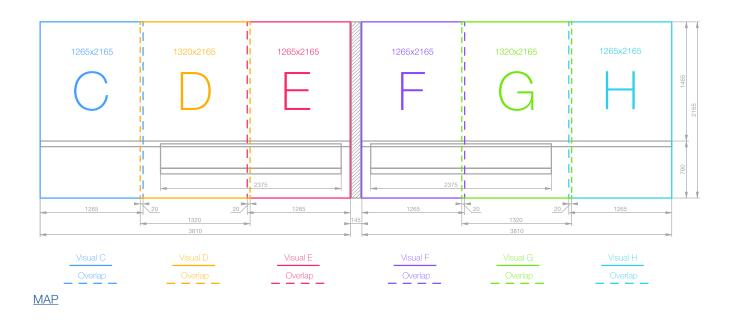
Margins

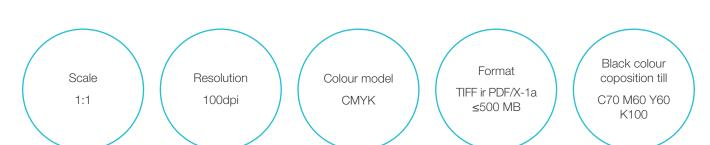




Print file should be designed as integral visual 2565x2165 mm, which is cut into two pieces: Visual C – 1265x2165 mm, Visual D – 1320x2165 mm. Between visuals C – D, there should be a 20 mm overlap.

Margins

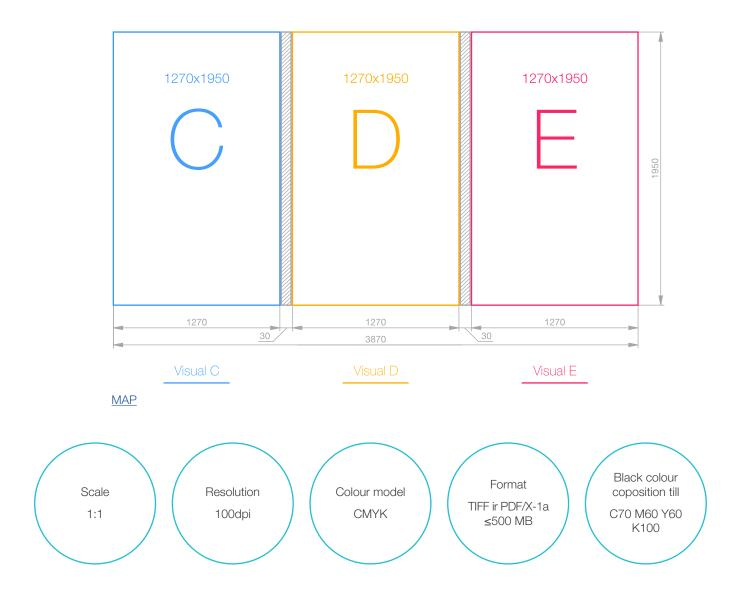




1st part visuals: Print file should be designed as integral visual 3810x2165 mm, which is cut into three pieces: Visual C – 1265x2165 mm, Visual D – 1320x2165 mm, Visual E – 1265x2165 mm. Between visuals C – D, D – E, there should be a 20 mm overlap.

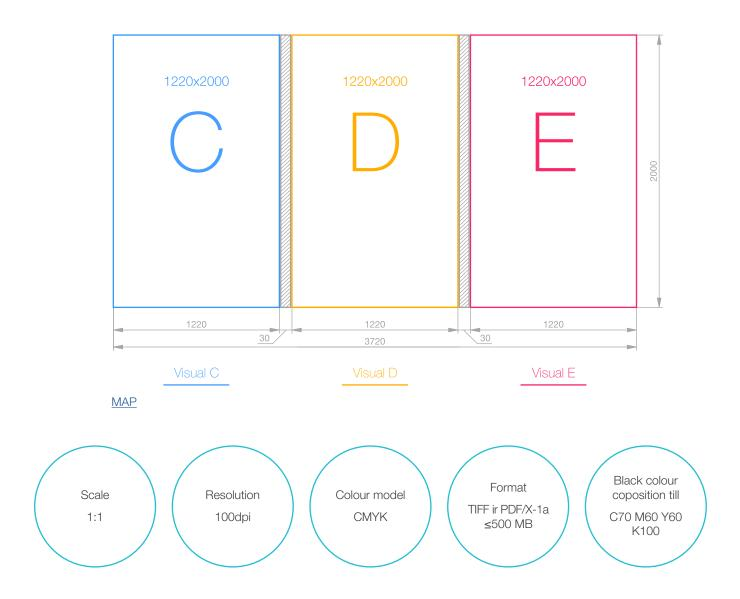
2nd part visuals: Print file should be designed as integral visual 3810x2165 mm, which is cut into three pieces: Visual F – 1265x2165 mm, Visual G – 1320x2165 mm, Visual H – 1265x2165 mm. Between visuals F – G, G – H, there should be a 20 mm overlap.

Margins



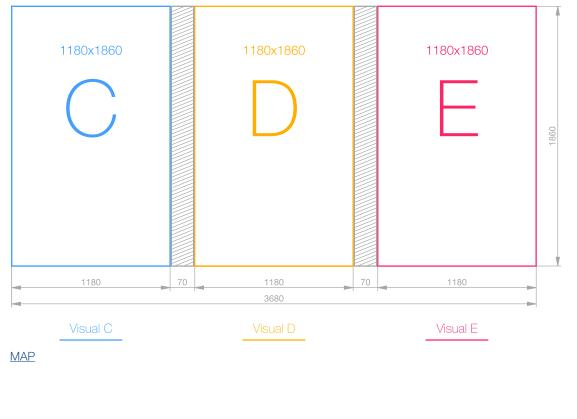
Print file should be designed as integral visual 3870x1950 mm, which is cut into three pieces: Visual C - 1270x1950 mm, Visual D - 1270x1950 mm, Visual E -1270x1950 mm. Between visuals C - D, D - E, there should be a cut of 30 mm.

Margins



Print file should be designed as integral visual 3720x2000 mm, which is cut into three pieces: Visual C - 1220x2000 mm, Visual D - 1220x2000 mm, Visual E -1220x2000 mm. Between visuals C - D, D - E, there should be a cut of 30 mm.

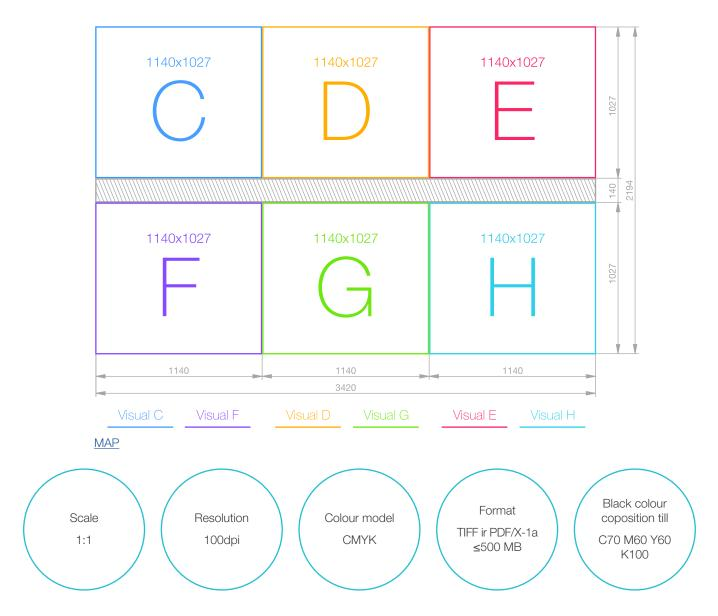
Margins





Print file should be designed as integral visual 3680x1860 mm, which is cut into three pieces: Visual C - 1180x1860 mm, Visual D - 1180x1860 mm, Visual E -1180x1860 mm. Between visuals C - D, D - E, there should be a cut of 70 mm.

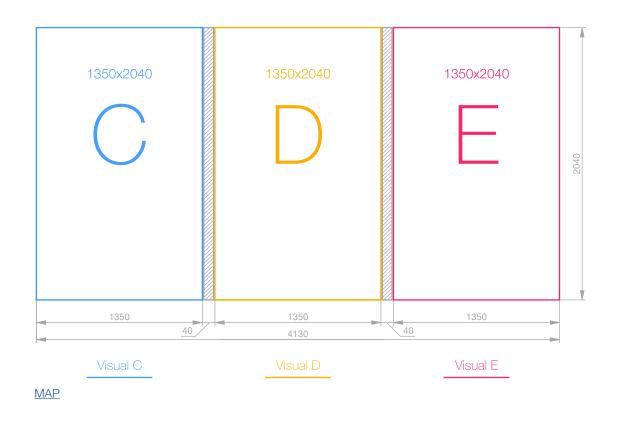
Margins

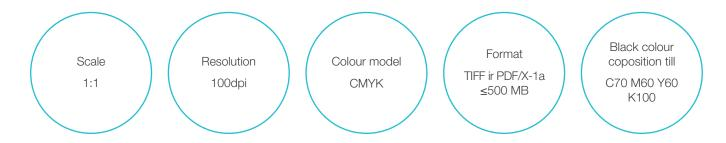


Print file should be designed as integral visual 3420x2194 mm, which is cut into six pieces: Visuals C, D, E, F, G, H should be 1140x1027 mm each.

Between visuals C - F, D - G, E - H, there should be a cut of 140 mm. If a client wants to wrap a frame – it is needed to prepare an aditional visual of 3420x160 mm dimensions for a frame.

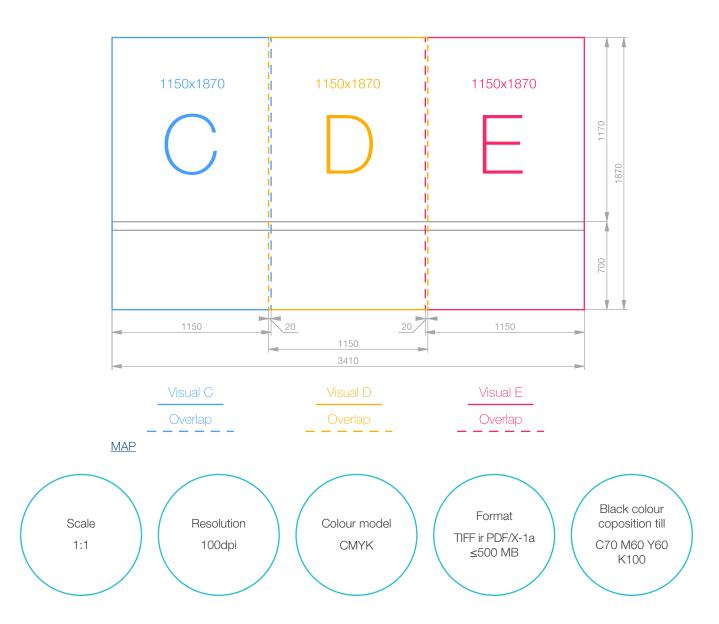
Margins





Print file should be designed as integral visual 4130x2040 mm, which is cut into three pieces: Visual C - 1350x2040 mm, Visual D - 1350x2040 mm, Visual E -1350x2040 mm. Between visuals C - D, D - E, there should be a cut of 40 mm.

Margins



Print file should be designed as integral visual 3410x1870 mm, which is cut into three pieces: Visual C - 1150x1870 mm, Visual D - 1150x1870 mm, Visual E - 1150x1870 mm. Between visuals C - D, D - E, there should be a 20 mm overlap.

Margins

3.13. Techical requirements Requirements of bus shelters

Notes

Please include following information into the print file name:

- · Campaign name;
- · Type of bus shelter;
- · Dimensions of print file;
- · Letter of glass part.

(E.g. Campaign name_Foster_1265x2165mm_C.tif).

Language

All the information provided on advertising material should comply with Lithuanian laws and regulations. All texts must be presented in Lithuanian language.

Material submission

Please share the link to print files and print preview image (*.jpg) with JCDecaux not later than **Wednesday 12:00 p.m.**

We recommend using the following transfer link: https://jcdecauxlietuva.wetransfer.com/